

Vector Control Capacity Building and Information Sharing: how APMEN's accelerating malaria elimination in Asia Pacific

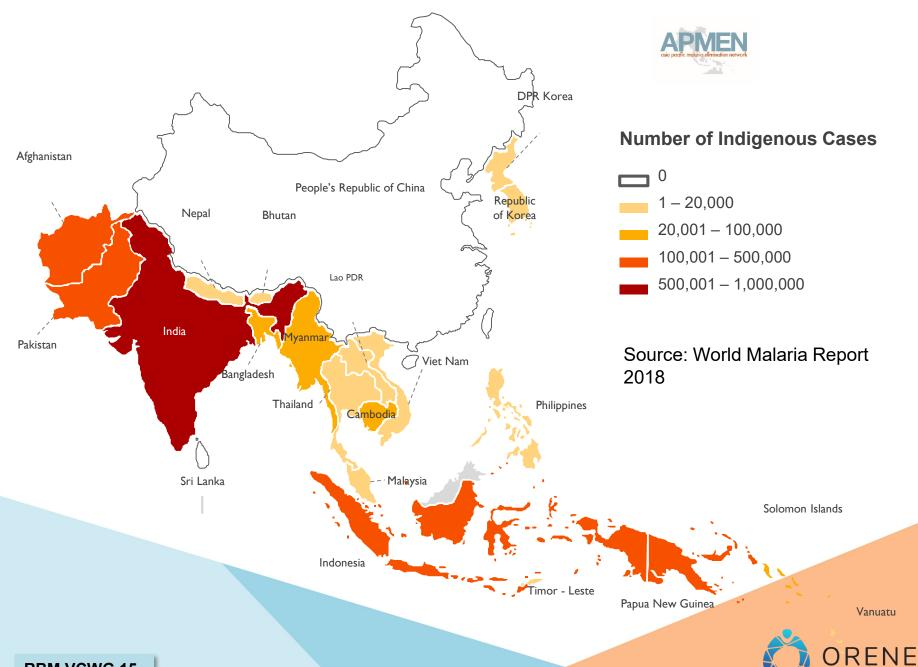
Speaker: Htin Kyaw Thu

Programme Coordinator (VCWG)
Technical Specialist, Malaria Consortium

Leo Braack

Technical Coordinator (VCWG)
Senior Vector Control Specialist, Malaria Consortium





Key vector control challenges in Asia-Pacific



High species diversity of vectors in many morphologically indistinguishable species groups/complexes



Outdoor biting and animal feeding



Forest transmission and cross-border migration



Shortfalls in **entomological expertise** and **capacity**





Key Features of ORENE





Forum & ask the experts



Directory of entomologists and institutions



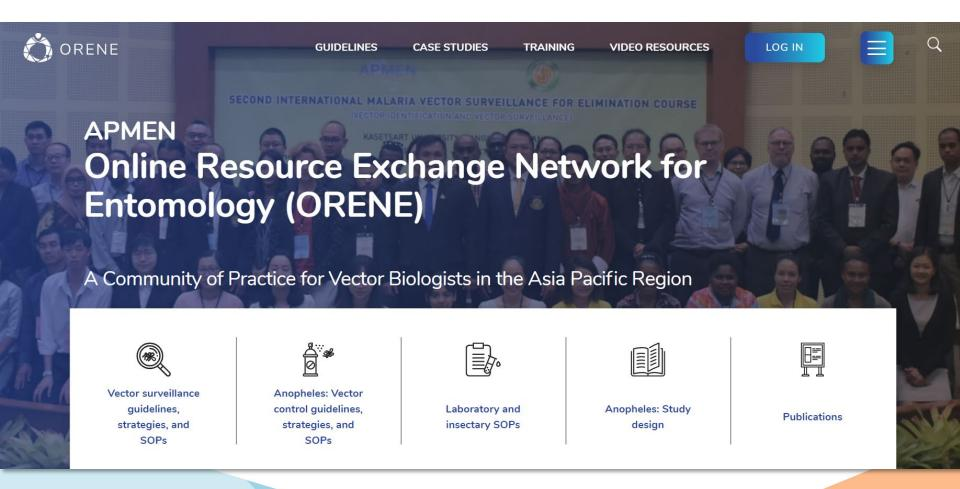


Resource center for latest guidelines, SOP, case studies




Receive latest news, articles, and updates





CASE STUDIES





Vector surveillance guidelines, strategies, and SOPs



Laboratory and insectary SOPs



Publications



Anopheles: Vector control guidelines, strategies, and SOPs



Anopheles: Study design

Vector surveillance guidelines, strategies, and SOPs

Understanding and documenting the presence and characteristics of local mosquito populations in malaria endemic regions is crucial for the development of targeted and meaningful vector control (VC) interventions. Breeding habitats and behaviours vary according to different Anopheles vectors, and can also be affected by changing epidemiological, ecological, and structural features...



Training / Malaria Vector Surveillance...

MALARIA VECTOR SURVEILLANCE FOR ELIMINATION (MVSE)

2nd Malaria Vector Surveillance for Elimination (MVSE)

1st Malaria Vector Surveillance for Elimination (MVSE)

MVSE is the flagship training program initiated by APMEN. It specifically targets capacity gaps in vector identification (morphology and molecular) and mapping insecticide-resistance testing, and data-informed decision making for vector control strategies

MVSE-BriefDownload 2nd MVSE Course Booklet-2019SEP26Download Lecture Notes for Day 1Download

Useful Links

Vector Learning Xchange





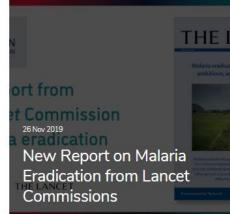




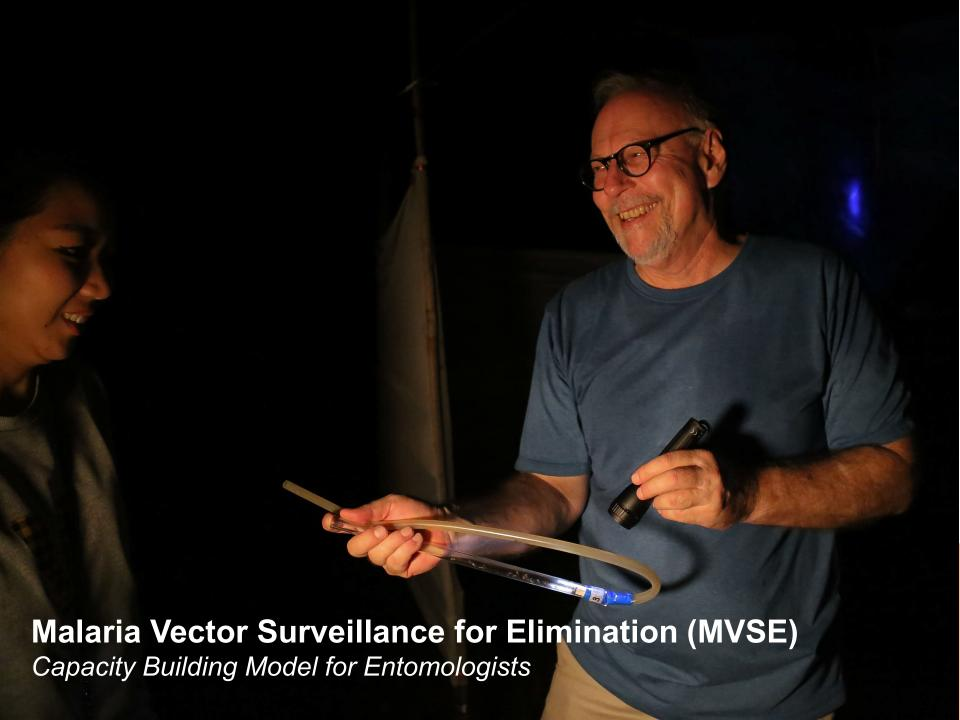












Malaria Vector Surveillance for Elimination (MVSE)

- Capacity building model to improve vector surveillance skills
- 14-days course, 1st MVSE hosted by Institute of Medical Research (IMR), Malaysia, 2nd MVSE hosted by Kasetsart University, Thailand



Morphological identification

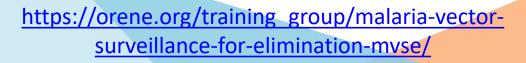


Applying GIS for vector mapping





Insecticide susceptibility assays





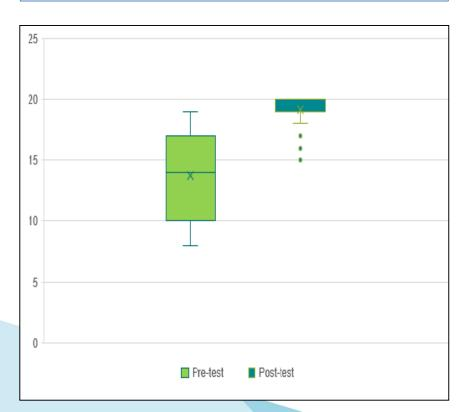
Course contents

- 1. Malaria vector biology and identification
- Basic GIS for vector mapping
- 3. Sampling and processing of malaria vectors
- 4. Mosquito identification using bench aids and pictorial keys
- Malaria: Current status globally, regionally, background to malaria control – Elimination continuum and Challenges
- Adult Mosquito Insecticide Susceptibility Bioassays (WHO tube and CDC bottle):
- Methods and purposes of mosquito colony establishment and maintenance: Basic infrastructural considerations, egg, larval, pupal, adult considerations, Aedes, Culex and Anopheles
- 8. Quality control of Anopheles spp. identification

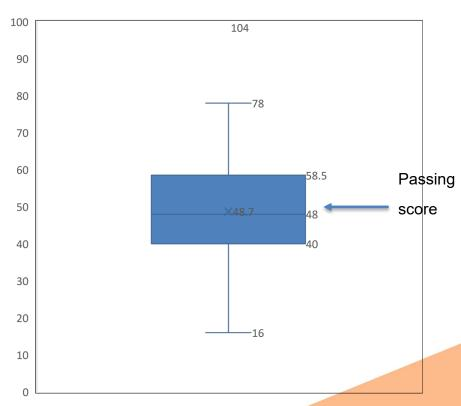


Course evaluation

Knowledge assessment (Pre/Post training)



Practical skill assessment (Post-training)





Impact

- Developed a much needed capacity building model for Vector Surveillance for NMCPs
- All front-line entomologists from all 21 APMEN countries trained

Future Strategies

- Improvements and refinement for the current model
- To replicate and integrate this model to in-country capacity building initiatives

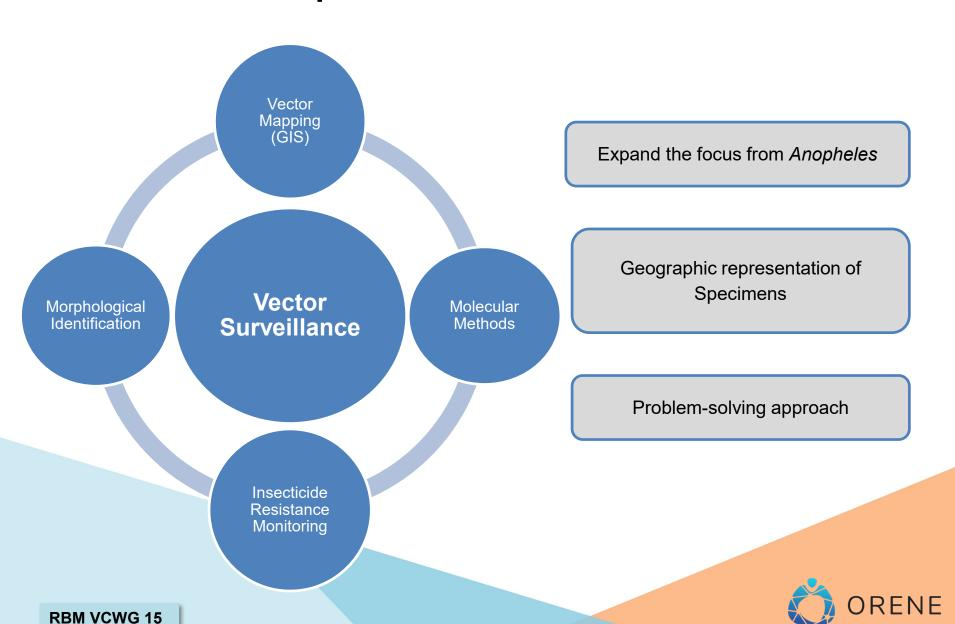


Key lessons learnt from this training

- Standardizing which keys to be used
- Wide species diversity makes difficult which specimens to be used for ID and making specimens more geographically representatives
- Need for adequate space, equipment, and facilitators
- Opportunity to include other genera of vector borne-diseases common to the region
- Opportunity to include molecular diagnosis methods
- Linking knowledge to practical application and decision making exercises

Theory Practicum How to search resoruces Brief lectures Labortatory/morphol Lterature ogical ID Mosquito Taxonomic names Basic Mrophological from WRBU catalogs classification. taxonomy, bionomics Diagnosis and other wesbites and associated Using keys infectious diseases (dichotomous or interactive WRBU/Lucid ID keys **RBM VCWG 15**

Conceptual model of future MVSE





"Entomologists play a key role in the national malaria program. Having specifically trained at MVSE Training Program, it allows the entomologists within the National Department of Health as well as in our research arm is a step forward for PNG as this will highlight the interest and substantiate the importance of the entomological information produced in the vector surveillance movement towards vector-borne disease control and elimination in my country." -- Ms. Naomi Vincent, Vector Borne Disease Surveillance Officer, National Department of Health, Papua New Guinea

RBM – APMEN Linkages in Capacity Building

- South-to-South collaboration and sharing of resources
- Development of training manuals for field-level entomologists for NMCPs for foci investigation and response
- Development of curriculum for formal education medical entomology
- APMEN can assist in developing these curriculum and roll out of trainings





Thank you

VCWG acknowledges generous funding support from

BILL & MELINDA GATES foundation









