

VCWG ANNUAL MEETING March 2022

RBM Partnership to End Malaria - Updates

Major Achievements in 2021

- Despite the challenges due to COVID-19, RBM
 Partnership continues to engage the global malaria partners through the three partner committees organised under RBM.
 - ARMPC
 - SCPC
 - CRSPC
- In 2021 several major activities were coordinated.

Major Achievements in 2021

- At the country level, Support was provided through CRSPC.
- The CRSPC provides a platform to engage the RBM community in coordinating implementation support to countries and subregional entities as they execute their malaria control and elimination programmes.
- ITNs, IRS and SMC Campaigns were adapted to be "COVID-safe" and widely rolled out last year, similar to the previous years!

Design of quality, prioritized programmes

- RBM continued to support countries as well as subregional entities in the design of quality, prioritized programmes. This helped them to:
 - Align malaria planning with the broader health and development agenda, and support to resource mobilization.
 - Opportunity to incorporate a mix of new tools and best practices, including strategy to ensure access to everyone.
 - Enable countries to design policies, set new targets and improve their coordination systems, including incorporation of CRG programming
 - Mainstream malaria in the agenda of the regional economic communities including at Head of State, minister and technical level

Design of quality, prioritized programmes

- Enable countries to design policies, set new targets and improve their coordination systems, including incorporation of CRG programming
- Mainstream malaria in the agenda of the regional economic communities including at Head of State, minister and technical level

Mitigate the impact of COVID-19

- Support to countries through international and local consultants to address more than 44 implementation bottlenecks and gaps in 2021, which includes
 - planning ITN, SMC and IRS campaigns in the context of the COVID-19 pandemic and working to support continuity of care by addressing resource gaps and commodity stock outs,
 - development of communication and behaviour change strategies,
 - launch and implementation of Zero Malaria Starts with Me campaigns,
 - addressing upsurges and emergencies.

Mitigate the impact of COVID-19

- The COVID-19 continues to disrupt malaria control programmes
 - Commodity delivery times continue to be at least 2 months longer than before COVID-19
 - countries have faced stock outs for case management as well as delays to campaigns.
 - Countries are reporting that domestic resources originally committed to malaria have been diverted to the fight against COVID-19
 - The cost of delivering commodities has increased and we expect commodity prices to increase in 2022 – especially for LLINs



Content

- Why a Data Initiative/Dashboards?
- ☐ Guiding principles and Critical Actions
- □ Available Dashboards/Coming next
- ☐ Supporting our work

In 2021, COVID-19 continued to put the

global malaria response at risk

- Lockdowns in supplier countries,
- Changing priorities of manufacturers,
- Disruptions to the global supply chain
- Social distancing
- Travel Banning
- ❖ PPEs



Potential cancellations /delays in campaigns



Supply chain disruptions



Increased need for TA

Diverse working groups/teams tracking status of campaigns/commodities

Better data coordination and dissemination helped to keep the response on track

Countries Conducting IRS Campaigns in 2021

36

4 Currently At Risk or Off Track

Countries Conducting SMC Campaigns in 2021

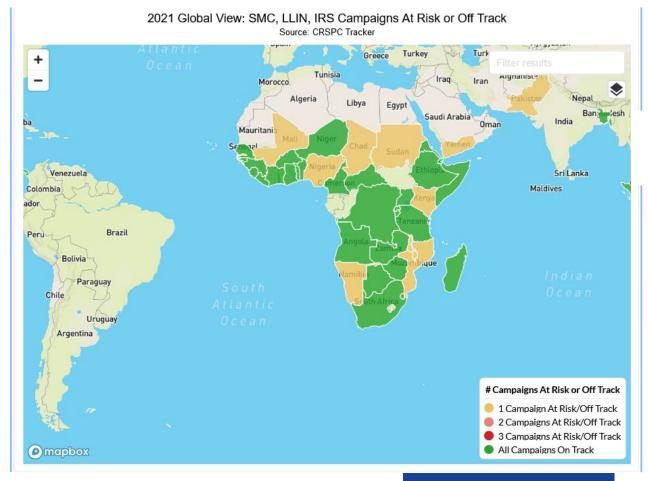
13

2 Currently At Risk or Off Track

Countries Conducting LLIN Campaigns in 2021

23

5 Currently At Risk or Off Track

















COLUMBIA CLIMATE SCHOOL
INTERNATIONAL RESEARCH INSTITUTE
FOR CLIMATE AND SOCIETY



Data Initiative as one strategic enabler of the 2021-2025 Framework

Fills a GAP on data centric global coordination:

- 1) Limited opportunities for countries to bring current challenges to the attention of the global stakeholder ecosystem,
- 2) Limited visibility on global near real-time data on the community



RBM Partnership to End Malaria 2021–2025 strategy framework

Strategic Objectives and Strategic Actions

SO1. Optimize the quality and effectiveness of country and regional programming

- Support countries in the design of quality, prioritized programmes
- 1.2 Support countries in the use of real-time subnational data in planning, implementation and monitoring
- 1.3 Facilitate timely access to implementation support to address bottlenecks and gaps

Cross-cutting Strategic Enablers

SET: Data-sharing

Open and fimely sharing of quality data to drive decision-making, build transparency and foster accountability.

SE2: Effective

Meaningful engagement

Guiding Principles

Country-centricity

Countries escalate challenges

Data ownership

Respect country data ownership

Future action orientation

Monitoring with focus on empowering future country capacities

Global Action focus

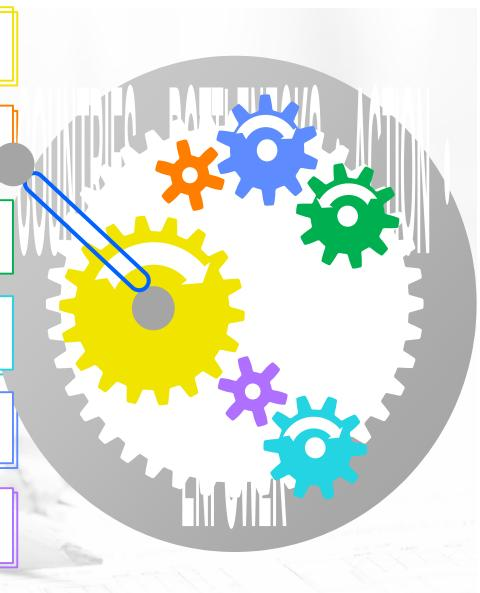
Data and action driven response from global stakeholders quarterly

Continuous data improvement

Best available data with explicit acknowledgement of its flaws;

Process evolution

Continuously improve dashboards and associated processes



Tier 1 Priorities

Tier 2 Priorities

1. SECURE FUNDING FOR SPECIFIC GAPS

Providing visibility on funding gaps at national level, by intervention

1. SUPPORT NEAR ELIMINATION AND ELIMINATION COUNTRIES

Sustain resource mobilization by identifying gaps extending geographical coverage

2. SUPPORT COUNTRY LEVEL OUTBREAK RESPONSE

Codified outbreak response and enable reactive and predictive outbreak procurement (e.g., through enhanced weather forecasting)

2. SUPPORT URGENT TECHNICAL AND IMPLEMENTATION NEEDS

Provide countries with platform to raise key technical needs

3. PREVENT AND MANAGE STOCK OUTS ACTIVELY

Monitor and predict stock at the country level to ensure sufficient levels

3. OPTIMIZE UTILIZATION OF NEW DRUGS/TOOLS

Monitor adoption of new norms, standards, products or intervention

4. ENSURING CAMPAIGNS ARE ON TRACK

Monitor campaigns timing and prompt quick interventions to mitigate risk and minimize epidemics

4. FOSTER DATA QUALITY

Improve quality of reported data over

5. INCREASE FUNDING ABSORPTION

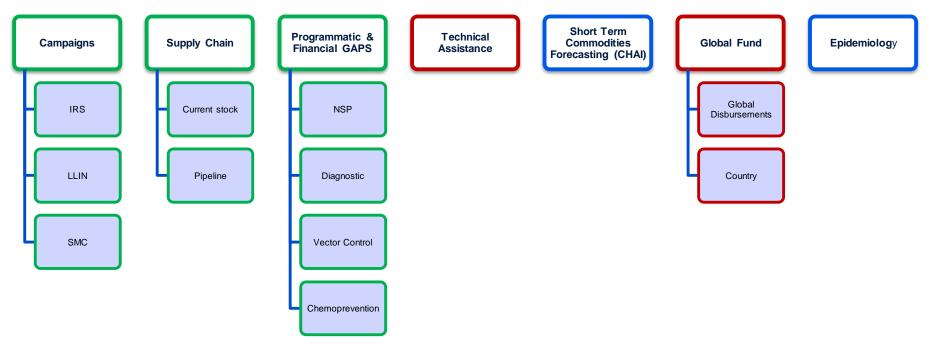
Provide visibility on country-level absorption for action in case of underspending

5. COORDINATE KEY INTERACTIONS AND MILESTONES FROM COUNTRY TO GLOBAL LEVEL

Enable countries to align stakeholders' processes to minimize load, simplify reporting

Available Dashboards

All data publicly available



- Updated Quarterly
- Real Time
- Yearly/On demand

Coming Next



The Alliance for Malaria Prevention





Weather forecasting (IRI)

Mass Campaign tracker Country NSP Targets and achievements

Country specific Dashboards/In creased geographical coverage

Enhanced visualization capabilities and user experience

Supporting us:

Spread the voice

Comment & Suggest

Add your data repositories or links







February, 2022

Thank you, find out more visit

RBM Partnership to End Malaria 5th floor, GHC, Chemin du Pommier 40, 1218 Le Grand-Sacconnex, Geneva, Switzerland. Info@endmalaria.org

RBM Partnership To End Malaria RBM Dashboards 9 November, 2020 18